

## HF Hamlet Seminar

Longmont Amateur Radio Club (LARC)



#### **Elmers**



Refers to someone who provides personal guidance and assistance to less-experienced hams

elmer@wØeno.org

#### Join a Club

- Strong indication that club membership (and participation) accelerates learning
- One of the few upsides to COVID was that many clubs added services like Zoom to their meetings
- This allows you to more easily sample clubs to find one that "fits"
- Many clubs have a particular "focus" (like socializing, contesting, experimenting, etc.), so check out more than one!



Most clubs have one or more weekly nets on their repeaters

#### Area Clubs

- Longmont ARC: <a href="https://w0eno.org/">https://w0eno.org/</a>
- Northern Colorado ARC: https://ncarc.co/
- Weld ARS: https://www.weldamateurradio.org/
- Boulder ARC: <a href="https://barcw0dk.wordpress.com/">https://barcw0dk.wordpress.com/</a>



Clubs are always looking for volunteers, presenters, activities, meeting and net topics, etc. See what you can do to help!






## Listening is Key

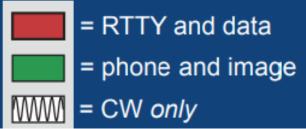


- You have two ears and one mouth
  - listen more than you speak
- There are many different activities conducted over HF, and things will go smoother if you recognize what is going on before jumping in

#### **Band Charts / Band Plans**



Frequency (MHz)	Use
7.040	RTTY / Data DX
7.080 - 7.125	RTTY / Data
7.171	SSTV
7.290	AM calling frequency



https://www.arrl.org/graphical-frequency-allocations

https://www.arrl.org/band-plan

https://www.arrl.org/files/file/conop.pdf

## Signal Report (RST)

Readability (1-5)

Strength (1-9) Tone (CW only, 1-9)

"You are 59" - Perfectly readable, very strong signal "I'm reading you as 35" - Readable w/difficulty, fairly good signal



During contests, typical reports are "59" no matter how bad the signal



Don't get upset if you get a bad report



- Depends on your license class
- Technicians have limited HF privileges
  - 10 meters: 300 kHz CW/RTTY/Data, 200 kHz SSB, and CW
  - 15 meters: 175 kHz CW
  - 40 meters: 100 kHz CW
  - 80 meters: 75 kHz CW
- Generals have some privileges on all HF bands



- Bands have different propagation characteristics
  - 80 meters Best at night
  - 40 meters Best near dawn / dusk
  - 20 and 10 meters Best during day during higher part of sunspot cycle
- If you have to choose one band (for an antenna), 40 meters would be a good one it is always open to somewhere

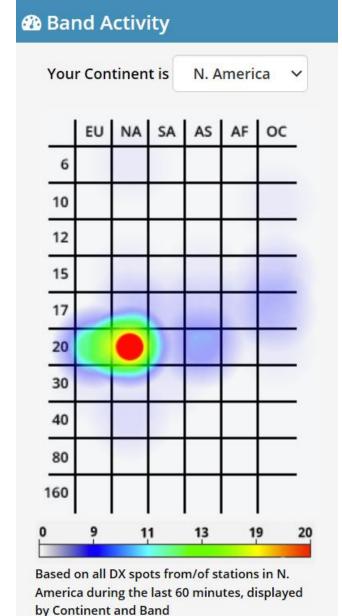


https://www.qrz.com/ displays band conditions

```
Solar-Terrestrial Data -
                                                HF Conditions
                                                                    Current Solar Image
   Jul 2024 0128 GMT
                         VHF Conditions
                                 Status
                                              Band
                      Iten
                                            80n-40n
                     Aurora
      K 3/Plntry
                                            30n-20n
                     6n EsEU
                                                           Good
X-Ray C1.5
                     4n EsEU
                                            17n-15n
      156.7 @ SEM
                                            12n-10n
                                            Geomag Field
                     EME Deg
                                 Good
                                            Sig Noise Lvl
                                            MUF US Boulder NoRpt
                     HUF
Aur Lat 62.5'
                                            Solar Flare Prb
                     HS.
```

• Info is from <a href="https://www.hamqsl.com/solar.html">https://www.hamqsl.com/solar.html</a>

- https://www.dxheat.com/dxc/ displays band activity over the past hour
- Based on spotting information provided by hams
- Diagram at right shows:
  - 20 meters has a lot of activity within North America as well as some to Europe
  - 20 meters also has a little activity to Asia
  - 17 meters may also be open to Oceana (central and south Pacific ocean islands including Australia)



## Common "Q" Signals and Codes

CQ	Calling any station						
QRM	Interference from other stations / man-made						
QRN	Interference from natural causes						
QRZ	Who is calling me?						
QSL	Confirmation of QSO (card) also of receipt of information						
QSO	A conversation / contact via ham radio						
QSY	Changing frequency to (ex. 28.350)						
QTH	What is your location? My location is						
73	Best regards						
88	Love and kisses						

## **Getting Started**

There are two main ways to operate during a contest, but they apply to most areas of amateur operation:

- Search and Pounce
  - Tune across the band and listen for stations calling CQ (or stations in a QSO with other stations), and then contact them when they are free
- Running
  - Find an open frequency and call "CQ" and listen for stations to call back to you

#### **Search and Pounce**

CQ CQ CQ. This is whisky zero echo November oscar calling CQ on 20 meters and standing by

Alfa foxtrot zero whiskey

Alfa foxtrot zero whiskey, you're coming in 59 into San Diego

Thanks – you're 57 into Colorado

73 and thanks for the contact! QRZ

The other op was not looking for a rag chew!

## Running

CQ CQ CQ. This is alfa foxtrot zero whiskey calling CQ, CQ, CQ

Whiskey zero uniform mike

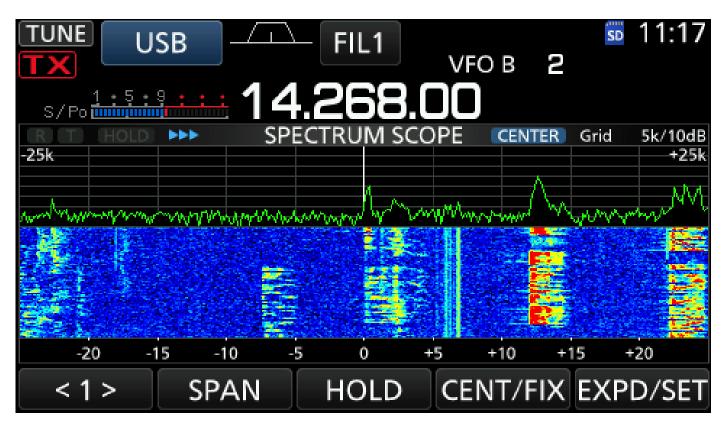
Whiskey zero uniform mike from AFØW, great signal into Colorado. I'd say you're a 59.

I've got a lot of QRM on my end – you're about a 34 here.

What sort of antenna are you using?

Continue going back and forth until both sides run out of things to say!

## Find a Frequency



- Tune to allowed frequency
- Listen for a minute
- Ask if frequency in use
   "This is AFØW is this frequency in use?"
- Wait about 10 seconds, repeat
- If no one answers after another 10 seconds, use it!



No one "owns" any frequencies, but if asked to move, easier to do so than to argue

## Find a Frequency

 Make sure you stay at least 3 kHz from other voice QSOs and band edges!

 Propagation and noise conditions change continuously – even if you start calling CQ on an unused frequency, you may find that someone

suddenly jumps in and tells you to get off their frequency.

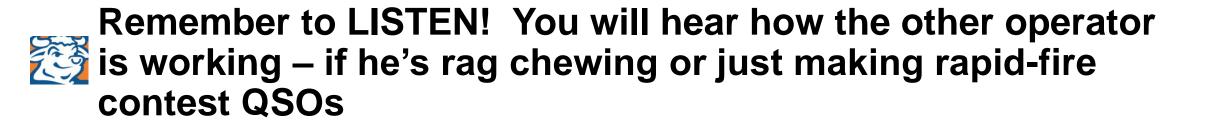
 You can argue about who was there first, or you can spin the VFO

Spinning the VFO will get you back to making QSOs quicker!



## **QSOs (Conversations)**

- A typical QSO will consist of an exchange of call signs and signal reports
- It may be followed by "rag chewing" or discussion
- Contest QSOs are usually very quick and involve an exchange of contest information and no further discussion



#### Conversations

- You already know other party has an interest in amateur radio!
- If you hear someone working a contest, don't try to chat with them
- Avoid controversial topics even if it's with like-minded individuals
- Avoid CB jargon (10-4, good buddy, my personal is)
- Keep personal conflicts off the air settle them via phone or email
- You never know who might be listening kids, prospective hams, etc.!



Don't say anything you wouldn't repeat in front of your mother!

## **Ending Conversations**

- Some people have difficulty ending a conversation (or QSO)
- "I'll be clear on your final"
  - This means they want to end the conversation, and you should just reply with a closing statement
- All you need to say is something like
  - "It's been great talking with you thanks for coming back to my CQ. 73 and have a good day!" (if you called CQ)
  - "Good talking to you I'll let you get on to someone else" (if you answered someone's CQ)

#### **Phonetics**



A Fat Zero Weasel

Alfa Foxtrot Zero Whiskey

- Always start with proper phonetics
- If you can't get through, alternates are OK ("DX Phonetics")

America France Zero Washington

English may not be other operator's first language

https://www.hamradioschool.com/post/phonetic-alphabets

## Logging

- Unlike VHF / UHF FM contacts, many hams log their HF QSOs
- There are LOTS of logging applications available
- Some hams prefer to use paper logs (no batteries to die!)
- Dates and times are always logged in UTC to make comparisons easier
- Log entries usually include at least date, time, band or frequency, both signal reports, other station call sign
  - Can also include radio, antenna, power, name, etc.

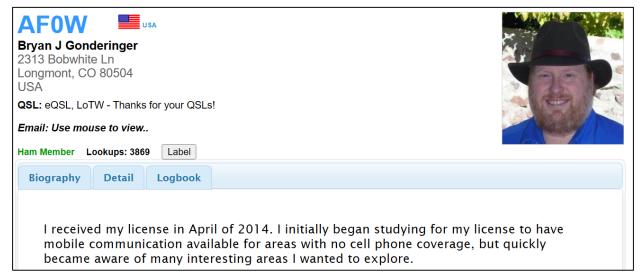
As with any electronic data, make sure you back it up!

## **Update QRZ**

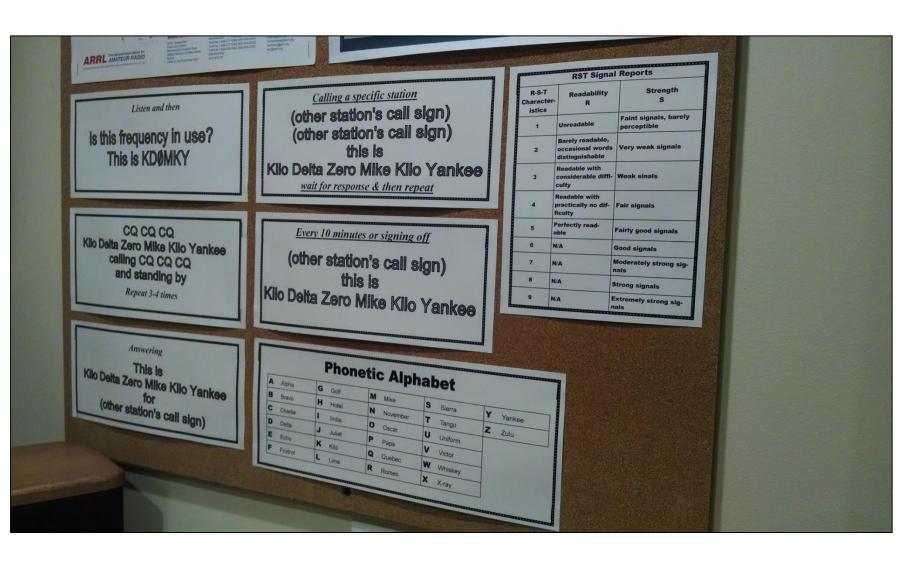
- Create a free account on <a href="https://www.grz.com/">https://www.grz.com/</a> and update your license record
- Many HF operators will check out your page when they hear your call sign



You can check theirs out to help with conversation topics!



#### **QSO Aids**



 If you are nervous, print out relevant information for use during a QSO



# Getting on the Air

#### **Radio Opportunities**













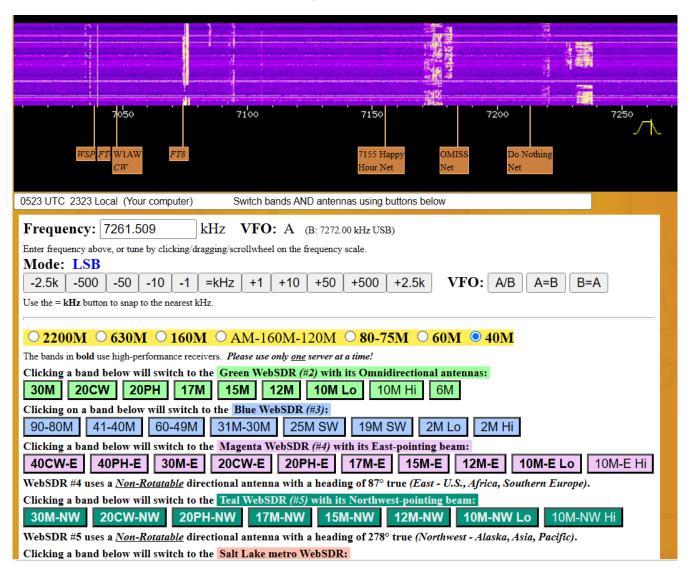








## Listening



- If you don't have an HF radio, you can operate shared webbased radios!
- http://websdr.org/
- http://rx.linkfanel.net/
- https://www.remotehams.com/



Can also be used to listen to your own signal

## **OM International Sideband Society**

- OMISS operates list-type awards nets on the General amateur radio bands
- Participants can request short contacts with other net participants
- This can be a great help if you're just missing a few states for your Worked All States (WAS) award!
- https://www.omiss.net/





#### Parks on the Air



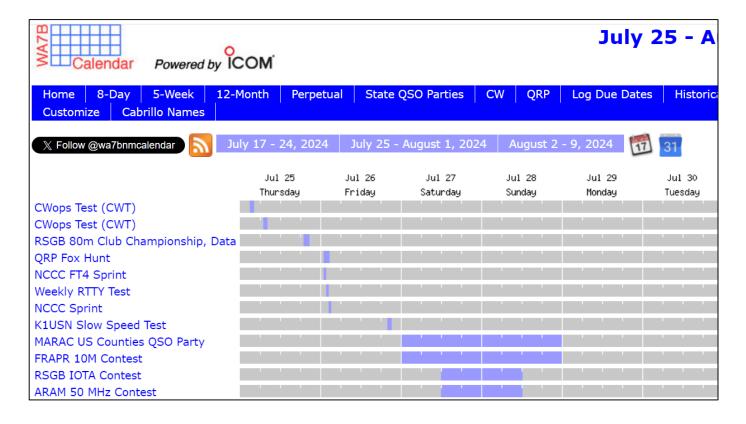
- POTA Activators operate their stations from parks and get QSOs with other hams to "activate" the park (over 11,000 in the US alone)
- POTA Hunters seek out Activators for contacts
- Contacts are tracked on a web site, and count toward awards
- https://parksontheair.com/



#### **Contests**



- ICOM sponsors a contest calendar at: <a href="https://www.contestcalendar.com/weeklycont.php">https://www.contestcalendar.com/weeklycont.php</a>
- Click on a contest to bring up details



#### Contests

- Contest stations will usually say "CQ Contest" instead of just "CQ"
- Rules for contests will differ be sure to check them!
- Contesting never takes place on the WARC bands (30, 17, and 12 meters)
- If you participate in a contest, be sure to upload your logs so the other stations get credit!



#### Winlink



- Winlink is a network of stations that provide worldwide radio email
- Can utilize Internet, but also designed to work without it
- Can send information from standard forms used by government agencies and organizations such as the Red Cross
- Applications exist for Windows, Mac, Android, Linux
- Includes gateways to SMS and APRS

https://winlink.org/

## **Digital Modes**

- This is a class in and of itself!
- fldigi supports many digital modes (<a href="http://www.w1hkj.com/">http://www.w1hkj.com/</a>)
- wsjt-x is commonly used for FT4 / FT8 (https://wsjt.sourceforge.io/wsjtx.html)
- Some modes are "conversational" RTTY, PSK31, Contestia, DominoEX, Hellscreiber, JS8Call
- Some are highly regimented and used to make minimal contacts – FT4, FT8, JT65, MSK144, WSPR

## **Digital Modes**

- Many modes can be recognized simply by listening to them (although you cannot decode them by ear)
- If you have a waterfall display, you can try to match them visually at the sigidwiki

(https://www.sigidwiki.com/wiki/Category:Amateur\_Radio)

RTTY (Also known								
Radio Teletype (RTTY)  Shortwave. This mode is gradually dying out in favor of more robust modes like PSK31 in the amateur service.	(RTTY)	as Baudot or ITA2) uses the Baudot 5- bit alphabet with FSK to send text messages over the shortwave. This mode is gradually dying out in favor of more robust modes like PSK31 in the	***************************************	USB	FSK	 Worldwide	• 0:00 / 0:00 • • • • • • • • • • • • • • • • •	Hebro Same Charle Constants Constant Section (1978) (1

## Will This Guy Ever Shut Up????



## YES!!!!



#### Morse Code / CW!

#### **Antennas!**

#### Packet Radio!

Satellites!

Awards!


QRP!

Kits!

**Volunteering!** 

**Propagation!** 

**Experimentation!** 



Moonbounce!

**Solar Power!** 

**DXing!** 

**Collecting!** 

**Elmering!** 

**Electronics!** 

**Digital Signal Processing!** 

**ARDF / Radio Orienteering!** 

### Links

- Code of Conduct: <a href="https://www.iaru-r1.org/on-the-air/code-of-conduct/versions/">https://www.iaru-r1.org/on-the-air/code-of-conduct/versions/</a>
- ARRL Operating Tips: <a href="https://www.arrl.org/making-your-first-contact">https://www.arrl.org/making-your-first-contact</a>

## **Logging Applications**

- N3FJP: <a href="https://www.n3fjp.com/">https://www.n3fjp.com/</a>
- N1MM Logger+: <a href="https://n1mmwp.hamdocs.com/">https://n1mmwp.hamdocs.com/</a>
- DXKeeper (part of DXLab): <a href="https://www.dxlabsuite.com/">https://www.dxlabsuite.com/</a>
- HAMRS: <a href="https://hamrs.app/">https://hamrs.app/</a>
- RUMLog: <a href="https://dl2rum.de/rumsoft/RUMLog.html">https://dl2rum.de/rumsoft/RUMLog.html</a>
- MacLoggerDX: https://www.dogparksoftware.com/MacLoggerDX.html
- Cqrlog: <a href="https://www.cqrlog.com/">https://www.cqrlog.com/</a>
- CloudLog: <a href="https://www.magicbug.co.uk/cloudlog/">https://www.magicbug.co.uk/cloudlog/</a>

### **Online Logging Applications**

- Log4OM2: <a href="https://www.log4om.com/">https://www.log4om.com/</a>
- Ham Log: <a href="https://hamlog.online/">https://hamlog.online/</a>
- QRZ: <a href="https://logbook.grz.com/">https://logbook.grz.com/</a>
- Club Log: <a href="https://clublog.org/">https://clublog.org/</a>

#### **Youtube Channels**

- KM4ACK: <a href="https://www.youtube.com/@KM4ACK">https://www.youtube.com/@KM4ACK</a>
- Dave Casler / Ask Dave: <a href="https://www.youtube.com/@davecasler">https://www.youtube.com/@davecasler</a>
- Ham Radio Crash Course: https://www.youtube.com/@HamRadioCrashCourse

#### **Books**

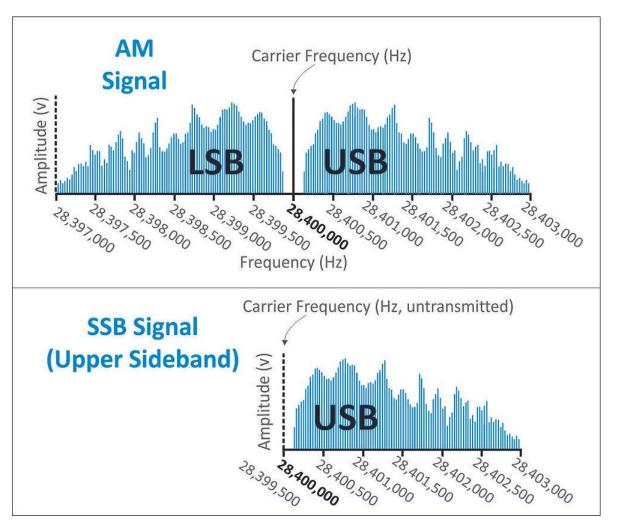
 Ham Radio DX - A Complete Guide: How to go from Karaoke to a DXCC Rockstar: <a href="https://www.amazon.com/Ham-Radio-DX-Complete-Rockstar/dp/B0BNH93TS5">https://www.amazon.com/Ham-Radio-DX-Complete-Rockstar/dp/B0BNH93TS5</a>

# Thanks for Attending!





## Band Edges vs. Bandwidth



- SSB signal is approx. 3 kHz wide
- AM is allowed, but is 6 kHz wide
- Make sure your signal does not overstep your privileges!
- SSB transmissions LSB below 10 MHz, USB above 10 MHz by convention

## When to Keep Quiet

- Do not respond if your call sign does not meet the other station's requirements
  - "CQ DX" Looking for stations outside my DX area
  - "CQ area 4 stations" looking for stations with "4" in their call sign
  - "CQ Colorado" looking for stations in Colorado



Which one is more inline with being a good amateur operator?

### **QSL Cards**

- Prior to the Internet, hams exchanged QSL cards to commemorate their contacts
- Hams still do this, but there are also web sites where you can enter QSO information like <a href="https://www.qrz.com/">https://www.eqsl.cc/</a>, and <a href="https://clublog.org/">https://www.eqsl.cc/</a>, and <a href="https://clublog.org/">https://clublog.org/</a>
- ARRL's Logbook of the World is used for many contests (<a href="https://www.arrl.org/logbook-of-the-world">https://www.arrl.org/logbook-of-the-world</a>)



## **More Tips**

- If using VOX, make sure your transmitter doesn't activate inadvertently (breathing, fans, pets)
- Never tune up on the same frequency as a net or QSO
- You have two ears and one mouth listen before talking!
- You will hear opinions given as facts, wrong information, bad suggestions, and rude operators – you cannot control other people, but you can control your own reactions



### **Summits on the Air**



- SOTA is similar to POTA, but instead of parks, portable operation in mountains
- There are tens of thousands of summits in the US over 1700 in Colorado alone!
- https://www.sota.org.uk/



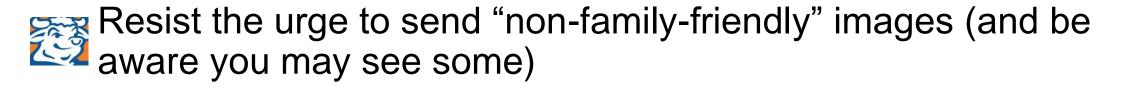
### **Ten-Ten International Net**



- Formed in 1962 to promote activity and good operating practice on the ten meter amateur band
- Members are assigned a "10-10 number" and can "chase numbers" by making contacts with other 10-10 members for awards
- It is a non-profit club with membership rules and dues
- They hold SSB nets Mon through Sat on 28.8 and 28.380 MHz
- https://www.ten-ten.org/

### **SSTV**

- You can send and receive images over HF with SSTV (slowscan TV)
- Best place to look for SSTV is on 20 meters at 14.230 MHz
- You need software to encode / decode the images
- SSTV cams: <a href="https://www.worldsstv.com/">https://max.cqsstv.com/</a>



#### **SSTV Software**

- Windows MMSSTV <a href="https://hamsoft.ca/pages/mmsstv.php">https://hamsoft.ca/pages/mmsstv.php</a>
- Mac MultiScan <a href="https://qsl.net/v/ve3elb/KD6CJI-MultiScan3B/">https://qsl.net/v/ve3elb/KD6CJI-MultiScan3B/</a>
- Android SSTV Encoder

   <a href="https://play.google.com/store/apps/details?id=om.sstvencoder&hl=en\_US">https://play.google.com/store/apps/details?id=om.sstvencoder&hl=en\_https://play.google.com/store/apps/details?id=xdsopl.robot36&hl=en\_US</a>
- IOS SSTV Slow Scan TV from Black Cat Systems <a href="https://apps.apple.com/us/app/sstv-slow-scan-tv/id387910013">https://apps.apple.com/us/app/sstv-slow-scan-tv/id387910013</a>
- Linux cqsstv <a href="https://www.cqsstv.com/">https://www.cqsstv.com/</a>